

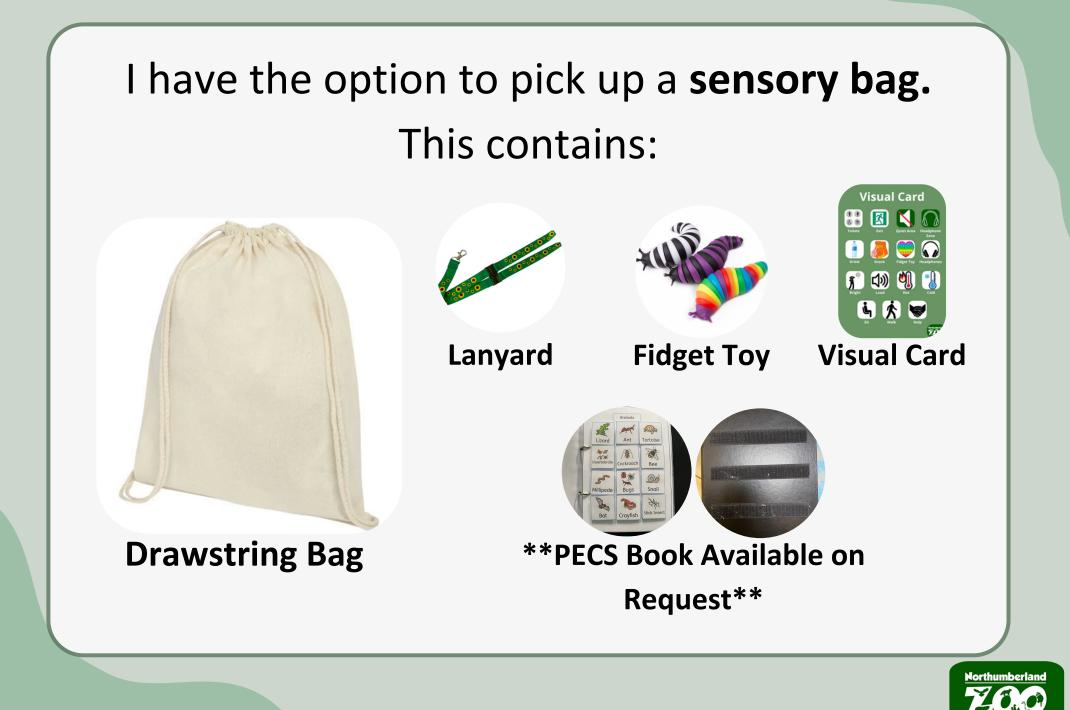
Northumberland Zoo Social Story





I will arrive at the zoo and be greeted by a member of staff in <u>red uniform</u>.





I will look out for signs around the zoo about different zones.



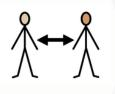
Quiet Area



Headphone Zone



Noisy Animal



Social Distance



Loud











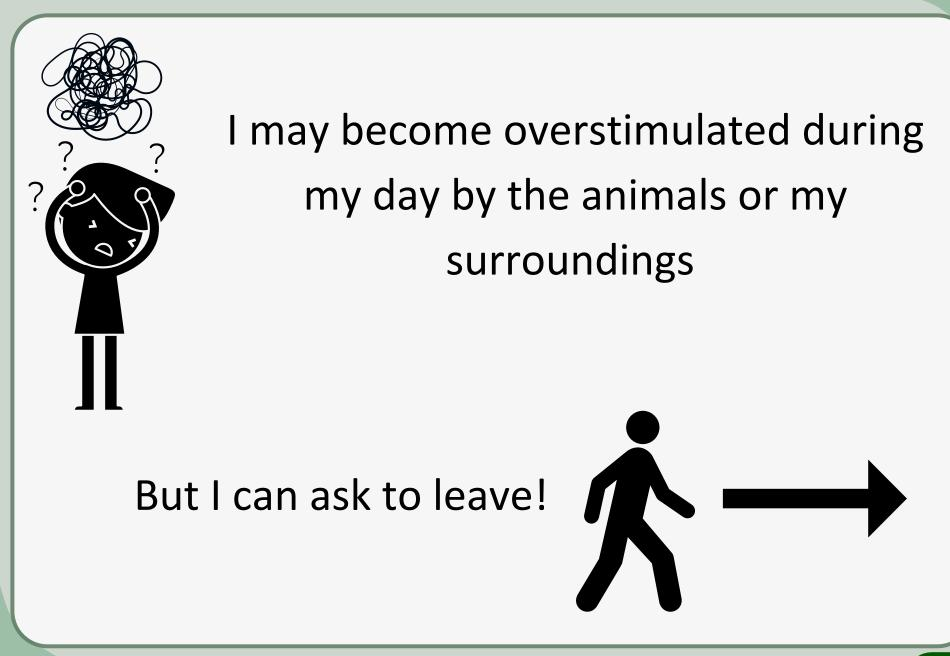
I can use a mood and sensory chart to express my feelings.

I can ask for help to express my feelings with my staff or family.















I can go to the designated quiet areas for a break.

> I can spend as long as I want here.







Some animals are in freeroaming enclosures.

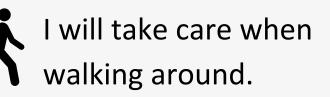
I will:

- Be calm 🙂
- Be quiet
- Give animals space
- Not touch the animals



Some paths are uneven.

- **Grey path (smooth)** shows tarmacked paths.
- Yellow path (uneven) shows tarplaining paths.











I might not see all the animals

I will come back later.





Zookeepers wear the zoo logo:







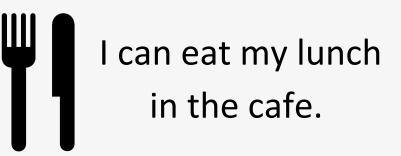
Keepers might show me animals up close in the bird show.





Volunteers wear green high vis jackets.












If it is too busy, I can move to a quieter area.



I can order food from the restaurant or I can eat my packed lunch.





Restaurant staff can provide menu symbols if needed.











If I have any questions about the zoo, I can ask any member of staff.



They are all there to help me.

